# Spa Pump Circulation Pump





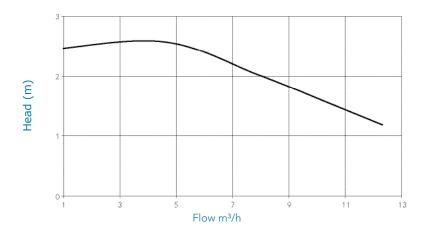
#### **Features**

- Compact design for easy installation
- Class F insulation
- Nearly silent operation assures a peaceful spa experience
- All seals are carbon ceramic with Viton® elastomers for long-lasting performance, easily enduring prolonged heat and chemical exposure
- Center suction / radial side discharge
- Multi-directional volute mounting provides the flexibility to accommodate any plumbing configuration
- Supplied with 1.3 m cable with AMP plug

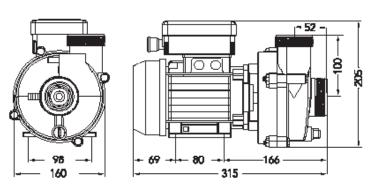
### **Approvals**

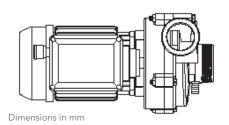
The Circulation pumps are TÜV approved according to European norms EN60335-1 and EN60335-2-41.

#### Performance Curve



#### **Dimensions**







## Circulation Pump, 0.25HP

MATERIAL NO.	POWER (P1)	V/HZ/AMP	CABLE
1030025	0.2kW/0.25HP	230V/50Hz/0.8A	1.3 m with AMP plug



#### **PUMP UNION**

#### Material No.:

92015M 2614022 50 mm ID union. White PVC/ABS 1 1/2" ID. White PVC/ABS